





GILLESPIE HOUSE



ONE BEDROOM A P A R T M E N T

APARTMENT 96

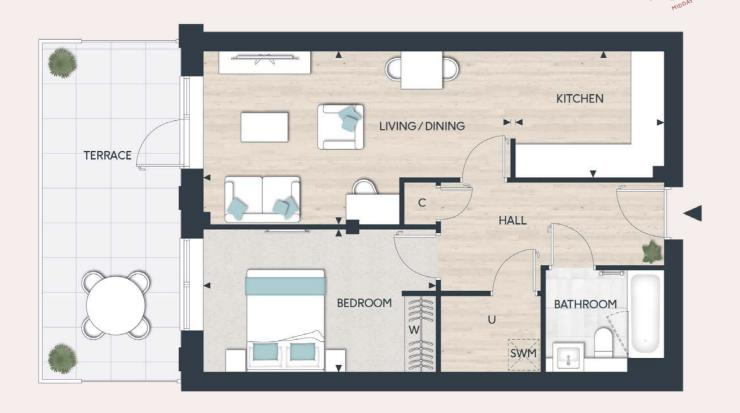
FLOOR: GROUND TOTAL AREA: 56.3 SQ M 606 SQ FT

- Generous entrance hall offers storage space with large utility cupboard and an extra cupboard
- Kitchen with contemporary appliances leads into open plan dining and living area with designated desk space
- Living area has a patio door that opens onto private, west-facing terrace
- Bedroom has fitted wardrobe
- · Bathroom has contemporary steel bath and bespoke cabinetry
- Residents' Club located nearby in basement level 1

ONE BEDROOM A P A R T M E N T

APARTMENT 99

FLOOR: GROUND TOTAL AREA: 57.0 SQ M 613 SQ FT





Floorplans shown are for approximate measurements only. Exact layouts and sizes may vary. All measurements may vary within a tolerance of 5%. The dimensions are not intended to be used for carpet sizes, appliance sizes or items of furniture. Furniture layouts are indicative only. Kitchen layout indicative only. Please ask Sales Consultant for further information. Floorplans have been sized to fit the page, as a result this plan may not be at the same scale as plans on other pages.





Floorplans shown are for approximate measurements only. Exact layouts and sizes may vary. All measurements may vary within a tolerance of 5%. The dimensions are not intended to be used for carpet sizes, appliance sizes or items of furniture. Furniture layouts are indicative only. Kitchen layout indicative only. Please ask Sales Consultant for further information. Floorplans have been sized to fit the page, as a result this plan may not be at the same scale as plans on other pages

- Open plan kitchen/living/dining area with quality appliances and designated desk space
- Living area has patio door that opens onto private, east-facing terrace
- Bedroom has fitted wardrobe
- Bathroom has contemporary steel bath and bespoke cabinetry
- Residents' Club located nearby in basement level 1

KITCHEN / DINING
LIVING
BEDROOM
TERRACE

3.60M X 4.14M 5.30M X 3.37M 4.96M X 2.78M 17.8 SQ M 11' 10" X 13' 7" 17' 5" X 11' 1" 16' 3" X 9' 2" 191 SQ FT



ONE BEDROOM A P A R T M E N T

APARTMENT 110

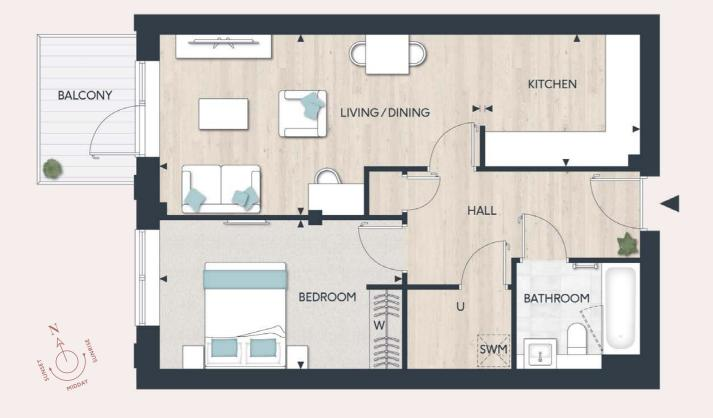
FLOOR: FIRST TOTAL AREA: 56.3 SQ M 606 SQ FT

- Generous entrance hall offers storage space with large utility cupboard and an extra cupboard
- Kitchen with contemporary appliances leads into open plan dining and living area with designated desk space
- Living area has a patio door that opens onto private, west-facing balcony
- Bedroom has fitted wardrobe
- · Bathroom has contemporary steel bath and bespoke cabinetry
- Residents' Club located nearby in basement level 1

ONE BEDROOM A P A R T M E N T

APARTMENT 113

FLOOR: FIRST TOTAL AREA: 57.0 SQ M 613 SQ FT





Floorplans shown are for approximate measurements only. Exact layouts and sizes may vary. All measurements may vary within a tolerance of 5%. The dimensions are not intended to be used for carpet sizes, appliance sizes or items of furniture. Furniture layouts are indicative only. Kitchen layout indicative only. Please ask Sales Consultant for further information. Floorplans have been sized to fit the page, as a result this plan may not be at the same scale as plans on other pages.





Floorplans shown are for approximate measurements only. Exact layouts and sizes may vary. All measurements may vary within a tolerance of 5%. The dimensions are not intended to be used for carpet sizes, appliance sizes or items of furniture. Furniture layouts are indicative only. Kitchen layout indicative only. Please ask Sales Consultant for further information. Floorplans have been sized to fit the page, as a result this plan may not be at the same scale as plans on other pages.

- Open plan kitchen/living/dining area with quality appliances and designated desk space
- Living area has patio door that opens onto private, east-facing balcony
- Bedroom has fitted wardrobe and direct access to bathroom
- Bathroom has contemporary steel bath and bespoke cabinetry
- Residents' Club located nearby in basement level 1

KITCHEN/DINING	3.60M X 4.14M	11'10" X 13'7"
LIVING	5.30M X 3.37M	17'5" X 11'1"
BEDROOM	4.96M X 2.78M	16'3" X 9'2"
BALCONY	4.9 SQ M	52 SQ FT

KEY	
< >	Measurement Points
W	Wardrobe
С	Cupboard

ONE BEDROOM S P E C I F I C A T I O N

KITCHEN

- Flat panel cabinet doors in a matt lacquer finish
- Framed fluted glass wall cabinets above (or near) to sink
- Soft-close cabinet doors and drawers
- Handles to base and tall cabinets
- 20mm Silestone worktops
- Feature Silestone step detail to hob run, including concealed ledge for condiments, and glass splashback above. Glass splashback and/or Silestone upstand to remaining areas
- LED strip lighting to underside of wall cabinets
- Undermount sink with stylish matt black mixer tap
- Integrated waste separation recycling bins
- Siemens built-in single oven
- Siemens built-in microwave oven with hot air
- Siemens 4-zone induction hob
- Elica concealed extractor above induction hob
- Bosch fully integrated dishwasher
- Built-in fridge freezer

UTILITY CUPBOARD

• Space and plumbing for washing machine or washer dryer

BATHROOM

- Bespoke cabinetry to bathroom including:
- Wall mounted mirrors with feature framing and contemporary wall lights to washbasin wall
- Drawer unit(s) with soft-closing function below washbasin(s) - Bath panel with removable front fascia and
- feature groove detail
- Silestone vanity top
- Roca over countertop washbasin(s)
- Luxury steel bath with glass screen, bath filler waste and overflow, and slide rail shower kit
- Stylish brushed brass brassware including:
- Single lever basin mixer(s)
- Concealed thermostatic bath/shower valves
- Robe hooks
- Paper holder
- Dual flush WC with concealed cistern, soft-close seat and cover
- Heated brushed brass towel radiator
- Contemporary floor tiles
- Full height wall tiling to shower enclosure and walls above bath. Bespoke cabinetry to washbasin and WC wall. Tiled skirting and paint finish to remaining walls





INTERIOR FINISHES

- White painted 1 panel internal doors with feature groove detail
- Stylish satin nickel lever handles
- White painted skirting boards and architraves with stepped chamfer profile
- Wire shelving system to linen cupboard
- Amtico wood-effect vinyl flooring laid in stripwood pattern, to all areas except bedroom, bathroom and ensuite
- Luxury carpet fitted to bedroom
- Bespoke fitted wardrobes with full height hinged doors to bedroom 1. Internal fittings to include shelf, hanging rail and mirror to inside of hinged door. LED strip light installed to underside of shelf

HOME ENTERTAINMENT

- Television point with wiring for Sky Q (subject to future purchaser subscription) provided to living area and bedroom
- Telephone point provided to hall cupboard and living area
- Openreach fibre optic broadband connectivity is available in every property, with convenient data points around the apartment

ELECTRICAL & LIGHTING

- LED downlights to hallway, kitchen, living/dining area,
- WC, bathroom and ensuite
- Pendant lights to bedroom • Dimmer switch to living/dining area
- Main 'on/off' light switch adjacent to front door
- 2-way light switch to bedroom
- Stainless steel sockets above kitchen worktops
- USB socket to kitchen, living area, bedroom
- Shaver socket to bathroom and ensuite

HEATING & HOT WATER

- Electric heating and hot water system
- Mechanical ventilation system

EXTERNAL

• Allocated parking space(s)

COMMUNAL AREAS

- Lift access to all floors
- Cycle storage
- Bin storage

SECURITY & PEACE OF MIND

- 10-year Premier guarantee
- Mains fed smoke/heat detectors
- Door guard and spy hole to apartment entrance door
- Video entry system linked to main entrance doors
- 2-year Berkeley warranty with our dedicated
- customer service team

T W O B E D R O O M APARTMENT

APARTMENT 95

FLOOR: GROUND

TOTAL AREA: 76.2 SQ M 820 SQ FT





Floorplans shown are for approximate measurements only. Exact layouts and sizes may vary. All measurements may vary within a tolerance of 5%. The dimensions are not intended to be used for carpet sizes, appliance sizes or items of furniture. Furniture layouts are indicative only. Kitchen layout indicative only. Please ask Sales Consultant for further information. Floorplans have been sized to fit the page, as a result this plan may not be at the same scale as plans on other pages

- Generous entrance hall has large utility cupboard and ample space for a desk
- Open plan kitchen/living/dining area fitted with quality appliances
- Both kitchen and living area have patio doors that open onto the private terrace
- Bedrooms 1 and 2 span approximately 130 sq ft each
- Bathroom with contemporary fittings and steel bath
- Bedroom 1 has large, fitted wardrobes and a dressing area
- Residents' Club located nearby in basement level 1

KITCHEN	2.06M X 4.29M	6'9" X 14'1"
LIVING/DINING	4.89M X 3.78M	16'0" X 12'5"
BEDROOM 1	2.75M X 4.86M	9'0" X 15'11"
BEDROOM 2	2.65M X 4.28M	8'8" X 14'1"
TERRACE	27.8 SQ M	299 SQ FT

SW

U

Space for Wardrobe

SWM Space for Washing Machine

Utility Cupboard

Measurement Points

Wardrobe

Cupboard

W

С

APARTMENT 97 FLOOR: GROUND

TOTAL AREA: 64.9 SQ M 698 SQ FT

- Impressive open plan kitchen/living/dining area spans nearly 240 sq ft opening out to private terrace
- Generous hallway maximises space with a large utility cupboard
- Bedroom 1 spans 144 sq ft with fitted wardrobe and access out onto the terrace
- · Bathroom has bespoke fittings and contemporary steel bath
- Residents' Club located nearby in basement level1

TWO BEDROOM APARTMENT

APARTMENT 98

FLOOR: GROUND TOTAL AREA: 77.2 SQ M 830.6 SQ FT





Floorplans shown are for approximate measurements only. Exact layouts and sizes may vary. All measurements may vary within a tolerance of 5%. The dimensions are not intended to be used for carpet sizes, appliance sizes or items of furniture. Furniture layouts are indicative only. Kitchen layout indicative only. Please ask Sales Consultant for further information. Floorplans have been sized to fit the page, as a result this plan may not be at the same scale as plans on other pages.





Floorplans shown are for approximate measurements only. Exact layouts and sizes may vary. All measurements may vary within a tolerance of 5%. The dimensions are not intended to be used for carpet sizes, appliance sizes or items of furniture. Furniture layouts are indicative only. Kitchen layout indicative only. Please ask Sales Consultant for further information. Floorplans have been sized to fit the page, as a result this plan may not be at the same scale as plans on other pages

- Impressive open plan kitchen/living/dining area spans nearly 331 sq ft opening out to private terrace
- Generous hallway maximises space with a large utility cupboard
- Bedroom 1 spans 138 sq ft with an ensuite, fitted wardrobe and access out onto the terrace
- Bathroom has bespoke fittings and contemporary steel bath
- Residents' Club located nearby in basement level 1

KITCHEN/LIVING/DINING	
BEDROOM 1	
BEDROOM 2	
TERRACE	

4.65M X 2.74M 4.65M X 2.76M 35.8 SQ M

15' 5" X 9'0" 15' 5" X 9'2" 385.3 SQ FT

KEY			
∢ ► W C	Measurement Points Wardrobe Cupboard	U	Space for Wardrobe Utility Cupboard Space for Washing Machine

APARTMENT 100

FLOOR: GROUND TOTAL AREA: 76.2 SQ M 820 SQ FT

- Generous entrance hall has large utility cupboard and ample space for a desk
- Open plan kitchen/living/dining area fitted with quality appliances
- Both kitchen and living area have patio doors that open onto the private terrace
- Bedrooms 1 and 2 span approximately 130 sq ft each
- · Bathroom with contemporary fittings and steel bath
- Bedroom 1 has large, fitted wardrobes and a dressing area
- Residents' Club located nearby in basement level1

TWO BEDROOM APARTMENT

APARTMENT 109

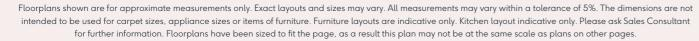
FLOOR: FIRST TOTAL AREA: 76.2 SQ M 820 SQ FT







KITCHEN	2.06M X	4.29M	6'9" X 14'1"
LIVING/DINING	4.89M X	3.78M	16'0" X 12'5"
BEDROOM 1	2.75M X	4.86M	9'0" X 15'11"
BEDROOM 2	2.65M X	4.28M	8'8" X 14'1"
TERRACE	28.	I SQ M	302 SQ FT
KEY			
◄► Measurement	0	Space for V	
W Wardrobe	U	Utility Cup	
C Cupboard	SWI	1 Space for V	Vashing Machine



B. P TER GILLESPIE HOUSE

Floorplans shown are for approximate measurements only. Exact layouts and sizes may vary. All measurements may vary within a tolerance of 5%. The dimensions are not intended to be used for carpet sizes, appliance sizes or items of furniture. Furniture layouts are indicative only. Kitchen layout indicative only. Please ask Sales Consultant for further information. Floorplans have been sized to fit the page, as a result this plan may not be at the same scale as plans on other pages

С

Cupboard

SWM Space for Washing Machine

- Bespoke fitted kitchen opens onto private balcony with views over landscaped gardens
- Open plan living and dining area spans 200 sq ft with west-facing window and easy access to kitchen
- Bedroom 1 has fitted wardrobes and a dressing area
- Family bathroom with bespoke fittings and contemporary steel bath
- Residents' Club located nearby in basement level 1

APARTMENT 111

FLOOR: FIRST TOTAL AREA: 64.9 SQ M 698 SQ FT

- · Impressive first floor apartment has two private westfacing balconies with views over landscaped gardens
- Open plan kitchen/living/dining area spans 244 sq ft with patio door onto balcony
- Bedroom 1 has two fitted wardrobes, direct access to bathroom and a balcony
- · Family bathroom with bespoke fittings and contemporary steel bath
- Residents' Club located nearby in basement level1

TWO BEDROOM APARTMENT

APARTMENT 112

FLOOR: FIRST TOTAL AREA: 77.2 SQ M 830.6 SQ FT



Floorplans shown are for approximate measurements only. Exact layouts and sizes may vary. All measurements may vary within a tolerance of 5%. The dimensions are not intended to be used for carpet sizes, appliance sizes or items of furniture. Furniture layouts are indicative only. Kitchen layout indicative only. Please ask Sales Consultant for further information. Floorplans have been sized to fit the page, as a result this plan may not be at the same scale as plans on other pages.





- · Impressive first floor apartment has two private eastfacing balconies with views over landscaped gardens
- Open plan kitchen/living/dining area spans 331 sq ft with patio door onto balcony
- Bedroom 1 has a large fitted wardrobe, an ensuite bathroom and a balcony
- Family bathroom with bespoke fittings and contemporary steel bath
- Residents' Club located nearby in basement level 1

T W O B E D R O O M A P A R T M E N T

APARTMENT 114

FLOOR: FIRST

TOTAL AREA: 76.2 SQ M 820 SQ FT

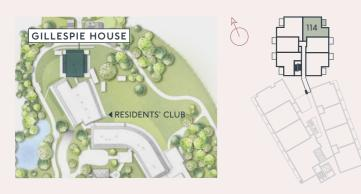
- Bespoke fitted kitchen opens onto private balcony with views over landscaped gardens
- Open plan living and dining area spans 200 sq ft with east-facing window and easy access to kitchen
- · Bedroom 1 has two fitted wardrobes and a dressing area
- Family bathroom with bespoke fittings and contemporary steel bath
- Residents' Club located nearby in basement level1

TWO BEDROOM A P A R T M E N T

APARTMENT 123

FLOOR: SECOND TOTAL AREA: 75.9 SQ M 817 SQ FT





KITCHEN	2.06M X 4.29M	I 6'9" X 14'1"
LIVING/DINING	4.89M X 3.78M	16'0" X 12'5"
BEDROOM 1	2.75M X 4.86M	9'0" X 15'11"
BEDROOM 2	2.65M X 4.28M	8'8" X 14'1"
BALCONY	5.5 SQ M	59 SQ FT
KEY		
Measurement	t Points SW Spac	ce for Wardrobe

W	Wardrobe	U	Utility Cupboard
С	Cupboard	SWM	Space for Washing Machine

Floorplans shown are for approximate measurements only. Exact layouts and sizes may vary. All measurements may vary within a tolerance of 5%. The dimensions are not intended to be used for carpet sizes, appliance sizes or items of furniture. Furniture layouts are indicative only. Kitchen layout indicative only. Please ask Sales Consultant for further information. Floorplans have been sized to fit the page, as a result this plan may not be at the same scale as plans on other pages.





Floorplans shown are for approximate measurements only. Exact layouts and sizes may vary. All measurements may vary within a tolerance of 5%. The dimensions are not intended to be used for carpet sizes, appliance sizes or items of furniture. Furniture layouts are indicative only. Kitchen layout indicative only. Please ask Sales Consultant for further information. Floorplans have been sized to fit the page, as a result this plan may not be at the same scale as plans on other pages.

- Impressive second floor apartment offers generous living space and two private terraces with exceptional views over surrounding countryside
- Fully fitted contemporary kitchen/living/dining area with access to private terrace
- Bedroom 1 spans 157 sq ft with fitted wardrobe, ensuite shower room and patio door onto private terrace
- Residents' Club located nearby in basement level 1

7.65M X 3.73M	25'1" X 12'3"
4.26M X 3.58M	14'0" X 11'9"
4.26M X 2.82M	14'0" X 9'3"
20.4 SQ M	219.5 SQ FT
11.2 SQ M	120.5 SQ FT
	4.26M X 3.58M 4.26M X 2.82M 20.4 SQ M

KEY	
<	Measurement Points
W	Wardrobe
С	Cupboard

APARTMENT 124

FLOOR: SECOND TOTAL AREA: 62.9 SQ M 677 SQ FT

RESIDENTS' CLUB

- Impressive second floor apartment offers generous living space and private balcony with exceptional views over landscaped gardens
- Generous hallway maximises space with a large utility cupboard and additional cupboard
- Fully fitted contemporary kitchen/living/dining area with access to private balcony
- Bedroom 1 spans 120 sq ft with fitted wardrobe and with patio door onto balcony
- Residents' Club located nearby in basement level1

TWO BEDROOM APARTMENT

APARTMENT 125

FLOOR: SECOND TOTAL AREA: 75.5 SQ M 812 SQ FT





226 SQ FT





Floorplans shown are for approximate measurements only. Exact layouts and sizes may vary. All measurements may vary within a tolerance of 5%. The dimensions are not intended to be used for carpet sizes, appliance sizes or items of furniture. Furniture layouts are indicative only. Kitchen layout indicative only. Please ask Sales Consultant for further information. Floorplans have been sized to fit the page, as a result this plan may not be at the same scale as plans on other pages

KEY

W

С

Measurement Points

Wardrobe

Cupboard

SW

U

Space for Wardrobe

SWM Space for Washing Machine

Utility Cupboard

- · Impressive second floor apartment offers generous living space and private balcony with exceptional views over surrounding countryside
- Fully fitted contemporary kitchen/living/dining area with access to private balcony
- Bedroom 1 spans 157 sq ft with fitted wardrobe and ensuite shower room
- Bedroom 2 spans 139 sq ft with patio door onto balcony and direct access to bathroom with contemporary steel bath
- Residents' Club located nearby in basement level 1

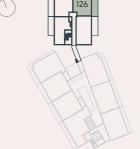
APARTMENT 126

FLOOR: SECOND TOTAL AREA: 75.9 SQ M 817 SQ FT

- · Impressive second floor apartment offers generous living space and two private terraces with exceptional views over surrounding countryside
- Fully fitted contemporary kitchen/living/dining area with access to private terrace
- Bedroom 1 spans 157 sq ft with fitted wardrobe, ensuite shower room and patio door onto private terrace
- Residents' Club located nearby in basement level 1



a Prin 1 GILLESPIE HOUSE RESIDENTS' CLUB



KITCHEN/LIVING/DINING	7.65M X 3.73M	25'1" X 12'3"
BEDROOM 1	4.26M X 3.58M	14'0" X 11'9"
BEDROOM 2	4.26M X 2.82M	14'0" X 9'3"
TERRACE 1	20.4 SQ M	219.5 SQ FT
TERRACE 2	11.2 SQ M	120.5 SQ FT

KEY

Measurement Points SW Space for Wardrobe W Wardrobe U Utility Cupboard C Cupboard SWM Space for Washing Machine

Floorplans shown are for approximate measurements only. Exact layouts and sizes may vary. All measurements may vary within a tolerance of 5%. The dimensions are not intended to be used for carpet sizes, appliance sizes or items of furniture. Furniture layouts are indicative only. Kitchen layout indicative only. Please ask Sales Consultant for further information. Floorplans have been sized to fit the page, as a result this plan may not be at the same scale as plans on other pages.

TWO BEDROOM S P E C I F I C A T I O N

KITCHEN

- Flat panel cabinet doors in a matt lacquer finish
- Framed fluted glass wall cabinets above (or near) to sink
- Soft-close cabinet doors and drawers
- Handles to base and tall cabinets
- 20mm Silestone worktops
- Feature Silestone step detail to hob run, including concealed ledge for condiments, and glass splashback above. Glass splashback and/or Silestone upstand to remaining areas
- LED strip lighting to underside of wall cabinets
- Undermount sink with stylish matt black mixer tap
- Integrated waste separation recycling bins
- Siemens built-in single oven
- Siemens built-in microwave oven with hot air
- Siemens 4-zone induction hob
- Elica concealed extractor above induction hob
- Bosch fully integrated dishwasher
- Built-in fridge freezer

UTILITY CUPBOARD

· Space and plumbing for washing machine or washer dryer

BATHROOM

- Bespoke cabinetry to bathroom including: - Wall mounted mirrors with feature framing and contemporary
- wall lights to washbasin wall - Drawer unit(s) with soft-closing function below washbasin(s)
- Bath panel with removable front fascia and feature groove detail
- Silestone vanity top
- Roca over countertop washbasin(s)
- Luxury steel bath with glass screen, bath filler waste and overflow, and slide rail shower kit
- Stylish brushed brass brassware including: Single lever basin mixer(s)
- Concealed thermostatic bath/shower valves
- Robe hooks
- Paper holder
- Dual flush WC with concealed cistern, soft-close seat and cover
- Heated brushed brass towel radiator
- Contemporary floor tiles
- Full height wall tiling to shower enclosure and walls above bath. Bespoke cabinetry to washbasin and WC wall. Tiled skirting and paint finish to remaining walls

EN SUITE

- Bespoke cabinetry to en suite including:
- Wall mounted mirrors with feature framing and contemporary wall lights to washbasin wall - Drawer unit(s) with soft closing function below washbasin(s)
- Silestone vanity top
- Roca over countertop washbasin(s)
- Shower enclosure with ceiling mounted shower head and hand-held shower
- Stylish brushed brass brassware including:
- Single lever basin mixer(s)
- Concealed thermostatic bath/shower valves
- Robe hooks
- Paper holder
- Dual flush WC with concealed cistern, soft-close seat and cover
- Heated brushed brass towel radiator
- Contemporary floor tiles
- Full height wall tiling to shower enclosure and walls above bath. Bespoke cabinetry to washbasin and WC wall. Tiled skirting and paint finish to remaining walls



INTERIOR FINISHES

- White painted 1 panel internal doors with feature groove detail
- Stylish satin nickel lever handles
- White painted skirting boards and architraves with stepped chamfer profile
- Wire shelving system to linen cupboard
- Amtico wood-effect vinyl flooring laid in stripwood pattern, to all areas except bedrooms, bathroom and ensuite
- Luxury carpet fitted to bedrooms
- Bespoke fitted wardrobes with full height hinged doors to bedroom 1. Internal fittings to include shelf, hanging rail and mirror to inside of hinged door. LED strip light installed to underside of shelf

HOME ENTERTAINMENT

- Television point with wiring for Sky Q (subject to future purchaser subscription) provided to living area and bedrooms
- Telephone point provided to hall cupboard and living area
- Openreach fibre optic broadband connectivity is available in every property, with convenient data points around the apartment

ELECTRICAL & LIGHTING

- LED downlights to hallway, kitchen, living/dining area, WC, bathroom and ensuite
- Pendant lights to bedrooms
- Dimmer switch to living/dining area
- Main 'on/off' light switch adjacent to front door
- 2-way light switch to bedroom 1
- Stainless steel sockets above kitchen worktops
- USB socket to kitchen, living area, bedrooms 1 and 2
- Shaver socket to bathroom and ensuite

HEATING & HOT WATER

- Electric heating and hot water system
- Mechanical ventilation system

EXTERNAL

• Allocated parking space(s)

COMMUNAL AREAS

- Lift access to all floors
- Cycle storage
- Bin storage

SECURITY & PEACE OF MIND

- 10-year Premier guarantee
- Mains fed smoke/heat detectors
- Door guard and spy hole to apartment entrance door
- Video entry system linked to main entrance doors
- 2-year Berkeley warranty with our dedicated customer service team



T W O B E D R O O M A P A R T M E N T

APARTMENT 102 FLOOR: GROUND TOTAL AREA: 105.0 SQ M 1,320.2 SQ FT



OAKHILL

HILDENBOROUGH | KENT

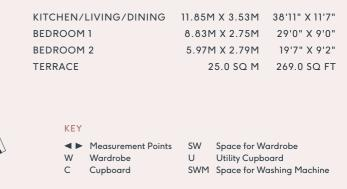


N I C H O L S O N H O U S E





- Spacious open plan kitchen/living/dining area
- Living area has patio door that opens onto private terrace
- Bedroom 1 spans an impressive 261 sq ft and includes dressing area with fitted wardrobes, ensuite and seating area with access onto private terrace
- \bullet Bedroom 2 covers 181 sq ft with space for a desk
- Residents' Club located nearby in basement level 1



APARTMENT 103

FLOOR: GROUND TOTAL AREA: 106.5 SQ M 1,146.4 SQ FT

- Spacious open plan kitchen/living/dining area
- Living area has patio door that opens onto private terrace
- Bedroom 1 spans an impressive 261 sq ft and includes dressing area with fitted wardrobes, ensuite and
- seating area with access onto private terrace
- Bedroom 2 covers 181 sq ft with space for a desk
- Residents' Club located nearby in basement level1

TWO BEDROOM A P A R T M E N T

APARTMENT 105

FLOOR: GROUND TOTAL AREA: 91 SQ M 979.5 SQ FT





KITCHEN/LIVING/DINING	12.08M X 3.65M	39'7" X 12'0"	
BEDROOM 1	9.05M X 2.78M	29'8" X 9'1"	
BEDROOM 2	6.19M X 2.80M	20'4" X 9'2"	
TERRACE	25.0 SQ M	269.0 SQ FT	
KEY			

•	► Me	asurement Points	SW	Space for Wardrobe
W	Wo	ırdrobe	U	Utility Cupboard
С	Cu	pboard	SWM	Space for Washing Machin

Floorplans shown are for approximate measurements only. Exact layouts and sizes may vary. All measurements may vary within a tolerance of 5%. The dimensions are not intended to be used for carpet sizes, appliance sizes or items of furniture. Furniture layouts are indicative only. Kitchen layout indicative only. Please ask Sales Consultant for further information. Floorplans have been sized to fit the page, as a result this plan may not be at the same scale as plans on other pages.





Floorplans shown are for approximate measurements only. Exact layouts and sizes may vary. All measurements may vary within a tolerance of 5%. The dimensions are not intended to be used for carpet sizes, appliance sizes or items of furniture. Furniture layouts are indicative only. Kitchen layout indicative only. Please ask Sales Consultant for further information. Floorplans have been sized to fit the page, as a result this plan may not be at the same scale as plans on other pages

- Generous entrance hall maximises space with large utility cupboard and an additional fitted cupboard
- Open plan kitchen/dining/living area with quality appliances
- Living area with patio door to private terrace
- Bedroom 1 has a dressing area with three fitted wardrobes, ensuite, study area and access to private terrace
- Bathroom with contemporary steel bath and bespoke cabinetry
- Residents' Club located nearby in basement level 1



KITCHEN/LIVING **BEDROOM 1 BEDROOM 2** TERRACE

7.43M X 3.92M 6.76M X 2.75M 5.11M X 2.75M 27.0 SQ M

24' 5" X 12' 10" 22' 2" X 9' 0" 16' 9" X 9' 0" 290 SQ FT

KEY Measurement Points W Wardrobe С Cupboard

APARTMENT 106

FLOOR: GROUND TOTAL AREA: 81.5 SQ M 875.8 SQ FT

- Generous entrance hall maximises space with large utility cupboard and two additional fitted cupboards
- Open plan kitchen/living/dining area with quality appliances
- Living area with patio door to private terrace
- Bedroom 1 has fitted wardrobe, ensuite, study area and access to private terrace
- Bathroom with contemporary steel bath and bespoke cabinetry
- Residents' Club located nearby in basement level 1

8'10" X 11'0"

16'4" X 11'0"

18'1" X 11'2"

17'10" X 8'8"

Space for Wardrobe

Utility Cupboard

264 SQ FT

T W O B E D R O O M APARTMENT

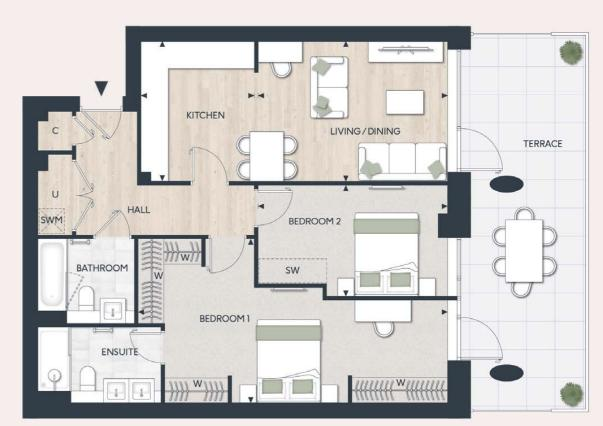
APARTMENT 107

FLOOR: GROUND TOTAL AREA: 81.5 SQ M 875 SQ FT





Floorplans shown are for approximate measurements only. Exact layouts and sizes may vary. All measurements may vary within a tolerance of 5%. The dimensions are not intended to be used for carpet sizes, appliance sizes or items of furniture. Furniture layouts are indicative only. Kitchen layout indicative only. Please ask Sales Consultant for further information. Floorplans have been sized to fit the page, as a result this plan may not be at the same scale as plans on other pages.





Floorplans shown are for approximate measurements only. Exact layouts and sizes may vary. All measurements may vary within a tolerance of 5%. The dimensions are not intended to be used for carpet sizes, appliance sizes or items of furniture. Furniture layouts are indicative only. Kitchen layout indicative only. Please ask Sales Consultant

- Generous entrance hall maximises space with large utility cupboard and an additional fitted cupboard
- Open plan kitchen/dining/living area with quality appliances
- Living area with patio door to private terrace
- Bedroom 1 has fitted wardrobes, ensuite, study area and access to private terrace
- Bathroom with contemporary steel bath and bespoke cabinetry
- Residents' Club located nearby in basement level 1



KITCHEN	2.70M X 3.13M	8'10" X 10' 3"
LIVING/DINING	4.63M X 3.34M	15' 2" X 11' 0"
BEDROOM 1	7.50M X 3.92M	24' 7" X 12' 10"
BEDROOM 2	4.65M X 2.65M	15' 3" X 8' 8"
TERRACE	24.6 SQ M	264 SQ FT
KEY		

Measurement Points

Wardrobe

Cupboard

W

С

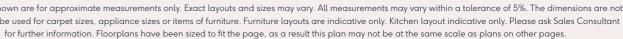
SW

U

Space for Wardrobe

SWM Space for Washing Machine

Utility Cupboard



T W O B E D R O O M A P A R T M E N T

APARTMENT 108

FLOOR: GROUND TOTAL AREA: 86.7 SQ M 942.6 SQ FT

- Generous entrance hall maximises space with large utility cupboard and an additional fitted cupboard
- Open plan kitchen/dining/living area with quality appliances
- Living area with patio door to private terrace
- Bedroom 1 has a fitted wardrobe, ensuite, and access to private terrace
- Bathroom with contemporary steel bath and bespoke cabinetry
- Residents' Club located nearby in basement level 1

TWO BEDROOM A P A R T M E N T

APARTMENT 116

FLOOR: FIRST TOTAL AREA: 104.0 SQ M 1,119.0 SQ FT





KIICHEN		2.70	M X 2	.56M	8.10. X	8' 5"
LIVING/D	INING	7.03	зм х 4	4.11M	23' 1" X	13' 6"
BEDROOM	11	5.63	M X 3	.50M	18' 6" X	11' 6"
BEDROOM	1 2	6.09	M X 2	.64M	20' 0" X	8' 8"
TERRACE			28.2	SQ M	303 9	SQ FT
KEY						
▲ ► Me	easurement Poir	nts	SW	Space for W	ardrobe	

Wardrobe U Utility Cupboard W С Cupboard SWM Space for Washing Machine

Floorplans shown are for approximate measurements only. Exact layouts and sizes may vary. All measurements may vary within a tolerance of 5%. The dimensions are not intended to be used for carpet sizes, appliance sizes or items of furniture. Furniture layouts are indicative only. Kitchen layout indicative only. Please ask Sales Consultant for further information. Floorplans have been sized to fit the page, as a result this plan may not be at the same scale as plans on other pages.





- Large first floor apartment has two private, west-facing balconies with views over landscaped gardens
- Open plan kitchen/living/dining area offers ample space with access to balcony
- Bedroom 1 spans an impressive 261 sq ft and includes dressing area with fitted wardrobes, ensuite and private balcony
- Bedroom 2 covers 181 sq ft with space for a desk
- Residents' Club located nearby in basement level 1

KITCHEN/	LIVING/DINING	11.851	1 X 3.53M	38'11" X 11'7"
BEDROOM	1	8.831	1 X 2.75M	29'0" X 9'0"
BEDROOM	2	5.971	1 X 2.79M	19'7" X 9'2"
BALCONY	1		6.4 SQ M	68.8 SQ FT
BALCONY	2		6.4 SQ M	68.8 SQ FT
KEY				
	Measurement Points	SW	Space for Wo	
W	Wardrobe	U	Utility Cupbo	bard
С	Cupboard	SWM	Space for Wo	ashing Machine

APARTMENT 117

FLOOR: FIRST TOTAL AREA: 106.5 SQ M 1,146.4 SQ FT

- Large first floor apartment has two private, west-facing balconies with views over landscaped gardens
- Open plan kitchen/living/dining area offers ample space with access to balcony
- Bedroom 1 spans an impressive 261 sq ft and includes dressing area with fitted wardrobes, ensuite and private balcony
- Bedroom 2 covers 181 sq ft with space for a desk
- Residents' Club located nearby in basement level 1

T W O B E D R O O M A P A R T M E N T

APARTMENT 119

FLOOR: FIRST TOTAL AREA: 91 SQ M 991.5 SQ FT





KITCHEN/	LIVING/DINING	12.08M	X 3.65M	39'7" X 12'0"
BEDROOM	11	9.05M	I X 2.78M	29'8" X 9'1"
BEDROOM	2	6.19M	X 2.80M	20'4" X 9'2"
BALCONY	1		6.4 SQ M	68.8 SQ FT
BALCONY	2		6.4 SQ M	68.8 SQ FT
KEY	r			
4.5	 Measurement Points 	••••	Space for W	
W	Wardrobe Cupboard	U SWM	Utility Cupb	oard ashing Machine
C	Coppoard	3001-1	Space for w	ashing Plachine

Floorplans shown are for approximate measurements only. Exact layouts and sizes may vary. All measurements may vary within a tolerance of 5%. The dimensions are not intended to be used for carpet sizes, appliance sizes or items of furniture. Furniture layouts are indicative only. Kitchen layout indicative only. Please ask Sales Consultant for further information. Floorplans have been sized to fit the page, as a result this plan may not be at the same scale as plans on other pages.





Floorplans shown are for approximate measurements only. Exact layouts and sizes may vary. All measurements may vary within a tolerance of 5%. The dimensions are not intended to be used for carpet sizes, appliance sizes or items of furniture. Furniture layouts are indicative only. Kitchen layout indicative only. Please ask Sales Consultant for further information. Floorplans have been sized to fit the page, as a result this plan may not be at the same scale as plans on other pages

- Generous entrance hall maximises space with large utility cupboard and an additional fitted cupboard
- Open plan kitchen/living/dining area with quality appliances
- Living area with patio door to private balcony
- Bedroom 1 has a dressing area with three fitted wardrobes, ensuite, study area and access to private balcony
- Bathroom with contemporary steel bath and bespoke cabinetry
- Residents' Club located nearby in basement level 1

Measurement Points Wardrobe Cupboard

KEY

W

С

TWO BEDROOM APARTMENT

APARTMENT 120

FLOOR: FIRST

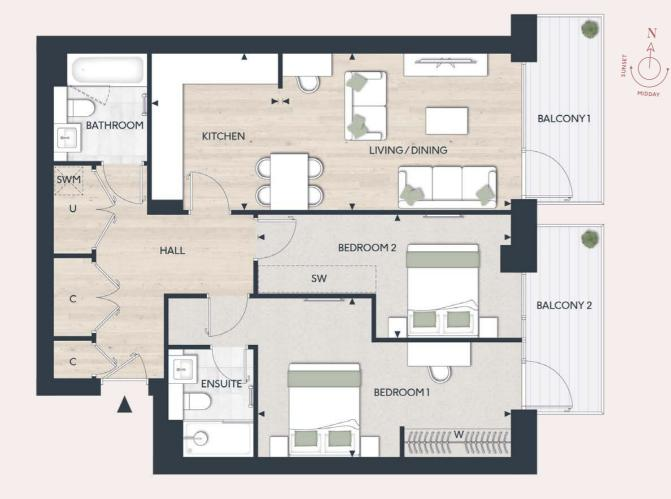
TOTAL AREA: 81.4 SQ M 875.8 SQ FT

- Large first floor apartment with two generous balconies overlooking landscaped gardens
- Hallway has large utility cupboard plus two additional cupboards
- Open plan kitchen/living/dining area opens onto separate balcony
- Bedroom 1 has fitted wardrobe, ensuite, study area and access to balcony
- Family bathroom with bespoke fittings and steel bath
- Residents' Club located nearby in basement level1

TWO BEDROOM APARTMENT

APARTMENT 121

FLOOR: FIRST TOTAL AREA: 81.5 SQ M 875 SQ FT





KITCHE	N	2.70M X 3	8.35M	8'10" X 11'0"
LIVING	/DINING	4.99M X 3	8.35M	16'4" X 11'0"
BEDRO	1 MC	5.52M X 3	3.40M	18'1" X 11'2"
BEDROG	DM 2	5.41M X 2	2.64M	17'10" X 8'8"
BALCO	NY 1	6.4	SQ M	68 SQ FT
BALCO	NY 2	6.4	SQ M	68 SQ FT
KEY ◀► W C	Measurement Poi Wardrobe Cupboard	ints SW U SWM	Space for W Utility Cupb Space for W	

Floorplans shown are for approximate measurements only. Exact layouts and sizes may vary. All measurements may vary within a tolerance of 5%. The dimensions are not intended to be used for carpet sizes, appliance sizes or items of furniture. Furniture layouts are indicative only. Kitchen layout indicative only. Please ask Sales Consultant for further information. Floorplans have been sized to fit the page, as a result this plan may not be at the same scale as plans on other pages.





- Generous entrance hall maximises space with large utility cupboard and two additional fitted cupboards
- Open plan kitchen/living/dining area with quality appliances
- Living area with patio door to private balcony
- Bedroom 1 has fitted wardrobes, ensuite, study area and access to private balcony
- Bathroom with contemporary steel bath and bespoke cabinetry
- Residents' Club located nearby in basement level 1

APARTMENT 122

FLOOR: FIRST TOTAL AREA: 86.7 SQ M 942.6 SQ FT

- Generous entrance hall maximises space with large utility cupboard and an additional fitted cupboard
- Open plan kitchen/living/dining area with quality appliances
- · Living area with patio door to private balcony
- Bedroom 1 has a fitted wardrobe, ensuite and access to private balcony
- Bathroom with contemporary steel bath and bespoke cabinetry
- Residents' Club located nearby in basement level1

T W O B E D R O O M APARTMENT

APARTMENT 128

FLOOR: SECOND TOTAL AREA: 89.6 SQ M 964.6 SQ FT







Floorplans shown are for approximate measurements only. Exact layouts and sizes may vary. All measurements may vary within a tolerance of 5%. The dimensions are not intended to be used for carpet sizes, appliance sizes or items of furniture. Furniture layouts are indicative only. Kitchen layout indicative only. Please ask Sales Consultant for further information. Floorplans have been sized to fit the page, as a result this plan may not be at the same scale as plans on other pages



KITCHEN 2.70M X 2.56M 8'10" X 8' 5" LIVING/DINING 7.03M X 4.11M 23' 1" X 13' 6" 5.63M X 3.50M 18' 6" X 11' 6" 6.09M X 2.64M 20' 0" X 8' 8" 8.0 SQ M 86 SQ FT 6.4 SQ M 68 SQ FT Measurement Points SW Space for Wardrobe Wardrobe U Utility Cupboard C Cupboard SWM Space for Washing Machine

Floorplans shown are for approximate measurements only. Exact layouts and sizes may vary. All measurements may vary within a tolerance of 5%. The dimensions are not intended to be used for carpet sizes, appliance sizes or items of furniture. Furniture layouts are indicative only. Kitchen layout indicative only. Please ask Sales Consultant for further information. Floorplans have been sized to fit the page, as a result this plan may not be at the same scale as plans on other pages.

- Impressive second floor apartment offers generous living space and large private terrace with exceptional views over surrounding countryside
- Contemporary kitchen/living/dining area with patio door onto terrace
- Bedroom 1 spans 219 sq ft with separate dressing area, fitted wardrobes, ensuite and door onto terrace
- Family bathroom with quality fittings and contemporary steel bath
- Residents' Club located nearby in basement level 1

KITCHEN	3.01M X 2.62M	9'10" X 8'7"
LIVING/DINING	6.70M X 3.52M	22'0" X 11'7"
BEDROOM 1	7.41M X 2.75M	24'4" X 9'0"
BEDROOM 2	4.50M X 2.65M	14'9" X 8'8"
TERRACE	15.3 SQ M	164.6 SQ FT
KEY		

Measurement Points

Wardrobe

Cupboard

W

С

SW

U

Space for Wardrobe

SWM Space for Washing Machine

Utility Cupboard

T W O B E D R O O M A P A R T M E N T

APARTMENT 129

FLOOR: SECOND TOTAL AREA: 89.6 SQ M 964.6 SQ FT

- Impressive second floor apartment offers generous living space and large private terrace with exceptional views over surrounding countryside
- Contemporary kitchen/living/dining area with patio door onto terrace
- Bedroom 1 spans 219 sq ft with separate dressing area, fitted wardrobes, ensuite and door onto terrace
- Family bathroom with quality fittings and contemporary steel bath
- Residents' Club located nearby in basement level1





KITCHEN	3.01M X 2.62M	9'10" X 8'7"
LIVING/DINING	6.70M X 3.52M	22'0" X 11'7"
BEDROOM 1	7.41M X 2.75M	24'4" X 9'0"
BEDROOM 2	4.50M X 2.65M	14'9" X 8'8"
TERRACE	15.3 SQ M	164.6 SQ FT

KEY

Measurement Points
 Wardrobe
 Wurdrobe
 Cupboard
 SWM
 Space for Wardrobe
 Utility Cupboard
 SWM
 Space for Washing Machine

Floorplans shown are for approximate measurements only. Exact layouts and sizes may vary. All measurements may vary within a tolerance of 5%. The dimensions are not intended to be used for carpet sizes, appliance sizes or items of furniture. Furniture layouts are indicative only. Kitchen layout indicative only. Please ask Sales Consultant for further information. Floorplans have been sized to fit the page, as a result this plan may not be at the same scale as plans on other pages.

T W O B E D R O O M S P E C I F I C A T I O N

KITCHEN

- Flat panel cabinet doors in a matt lacquer finish
- Framed fluted glass wall cabinets above (or near) to sink
- Soft-close cabinet doors and drawers
- Handles to base and tall cabinets
- 20mm Silestone worktops
- Feature Silestone step detail to hob run, including concealed ledge for condiments, and glass splashback above. Glass splashback and/or Silestone upstand to remaining areas
- LED strip lighting to underside of wall cabinets
- Undermount sink with stylish matt black mixer tap
- Integrated waste separation recycling bins
- Siemens built-in single oven
- Siemens built-in microwave oven with hot air
- Siemens 4-zone induction hob
- Elica concealed extractor above induction hob
- Bosch fully integrated dishwasher
- Built-in fridge freezer

UTILITY CUPBOARD

• Space and plumbing for washing machine or washer dryer

BATHROOM

- Bespoke cabinetry to bathroom including:
- Wall mounted mirrors with feature framing and contemporary wall lights to washbasin wall
- Drawer unit(s) with soft-closing function below washbasin(s)
 Bath panel with removable front fascia and feature groove detail
- Silestone vanity top
- Roca over countertop washbasin(s)
- Luxury steel bath with glass screen, bath filler waste and overflow, and slide rail shower kit
- Stylish brushed brass brassware including:
- Single lever basin mixer(s)
- Concealed thermostatic bath/shower valves
- Robe hooks
- Paper holder
- Dual flush WC with concealed cistern, soft-close seat and cover
- Heated brushed brass towel radiator
- Contemporary floor tiles
- Full height wall tiling to shower enclosure and walls above bath. Bespoke cabinetry to washbasin and WC wall. Tiled skirting and paint finish to remaining walls

EN SUITE

- Bespoke cabinetry to en suite including:
- Wall mounted mirrors with feature framing and contemporary wall lights to washbasin wall
 Drawer unit(s) with soft closing function below washbasin(s)
- Silestone vanity top
- Roca over countertop washbasin(s)
- Shower enclosure with ceiling mounted shower head and handheld shower
- Stylish brushed brass brassware including:
- Single lever basin mixer(s)
- Concealed thermostatic bath/shower valves
- Robe hooks
- Paper holder
- Dual flush WC with concealed cistern, soft-close seat and cover
- Heated brushed brass towel radiator
- Contemporary floor tiles
- Full height wall tiling to shower enclosure and walls above bath. Bespoke cabinetry to washbasin and WC wall. Tiled skirting and paint finish to remaining walls



INTERIOR FINISHES

- White painted I panel internal doors with feature groove detail
- Stylish satin nickel lever handles
- White painted skirting boards and architraves with stepped chamfer profile
- Wire shelving system to linen cupboard
- Amtico wood-effect vinyl flooring laid in stripwood pattern, to all areas except bedrooms, bathroom and ensuite
- Luxury carpet fitted to bedrooms
- Bespoke fitted wardrobes with full height hinged doors to bedroom
 Internal fittings to include shelf, hanging rail and mirror to inside of hinged door. LED strip light installed to underside of shelf

HOME ENTERTAINMENT

- Television point with wiring for Sky Q (subject to future purchaser subscription) provided to living area and bedrooms
- Telephone point provided to hall cupboard and living area
- Openreach fibre optic broadband connectivity is available in every property, with convenient data points around the apartment

ELECTRICAL & LIGHTING

- LED downlights to hallway, kitchen, living/dining area, WC, bathroom and ensuite
- Pendant lights to bedrooms
- Dimmer switch to living/dining area
- Main 'on/off' light switch adjacent to front door
- 2-way light switch to bedroom 1
- Stainless steel sockets above kitchen worktops
- USB socket to kitchen, living area, bedrooms 1 and 2
- Shaver socket to bathroom and ensuite

HEATING & HOT WATER

- Electric heating and hot water system
- Mechanical ventilation system

EXTERNAL

• Allocated parking space(s)

COMMUNAL AREAS

- Lift access to all floors
- Cycle storage
- Bin storage

SECURITY & PEACE OF MIND

- 10-year Premier guarantee
- Mains fed smoke/heat detectors
- Door guard and spy hole to apartment entrance door
- Video entry system linked to main entrance doors
- 2-year Berkeley warranty with our dedicated customer service team

APARTMENT 101

FLOOR: GROUND TOTAL AREA: 118.2 SQ M 1,263.4 SQ FT

- Impressive ground floor apartment has a large private terrace
- Generous open plan kitchen/living/dining area spans 426 sq ft with patio door
- Bedroom 1 has access to two fitted wardrobes, and ensuite with contemporary fittings
- Family bathroom with bespoke fittings and steel bath
- Residents' Club located nearby in basement level1

THREE BEDROOM A P A R T M E N T

APARTMENT 104

FLOOR: GROUND TOTAL AREA: 141.6 SQ M 1,536.8 SQ FT



Floorplans shown are for approximate measurements only. Exact layouts and sizes may vary. All measurements may vary within a tolerance of 5%. The dimensions are not intended to be used for carpet sizes, appliance sizes or items of furniture. Furniture layouts are indicative only. Kitchen layout indicative only. Please ask Sales Consultant for further information. Floorplans have been sized to fit the page, as a result this plan may not be at the same scale as plans on other pages.





- · Generous entrance hall maximises space with utility cupboard, cupboard and study area
- Kitchen /dining area spans 211 sq ft
- Living area with patio door onto the private terrace
- Bedroom 1 has dressing area with two fitted wardrobes, ensuite and access to private terrace
- Family bathroom with contemporary steel bath and separate shower
- Residents' Club located nearby in basement level 1



KITCHE	N/DINING	5.75	SM X 3	3.52M	18'10" X 11'7"
LIVING	;	4.75	M X 3	3.56M	15'7" X 11'8"
BEDRO	OM 1	4.44	MX3	3.54M	14'7" X 11'7"
BEDRO	OM 2	5.50) M X 2	2.69M	18'0" X 8'10"
BEDRO	OM 3	5.50) M X 2	2.65M	18'0" X 8'8"
TERRA	CE		40.0	SQ M	430.5 SQ FT
KEY					
∢► W C	Measurement Poir Wardrobe Cupboard	nts	SW U SWM	Space for Wa Utility Cupbo	
-	copeca.a			00000101110	sing i definite

APARTMENT 115

FLOOR: FIRST TOTAL AREA: 118.2 SQ M 1,263.4 SQ FT

- Impressive first floor apartment has two private, westfacing balconies with views over landscaped gardens
- Generous open plan kitchen/living/dining area spans 426 sq ft with patio door onto balcony
- Bedroom 1 has access to private balcony, dressing area with two fitted wardrobes, and ensuite with contemporary fittings
- Family bathroom with bespoke fittings and steel bath
- Residents' Club located nearby in basement level1

THREE BEDROOM A P A R T M E N T

APARTMENT 118

FLOOR: FIRST TOTAL AREA: 151.2 SQ M 1,627.1 SQ FT









KITCHEN/LIVING/DINING	8.06M X 5.13M 2	26'5" X 16'10"
BEDROOM 1	5.61M X 3.50M	18'5" X 11'6"
BEDROOM 2	2.65M X 4.12M	8'8" X 13'6"
BEDROOM 3	2.85M X 5.25M	9'4" X 17'3"
BALCONY 1	8 SQ M	86.1 SQ FT
BALCONY 2	6.4 SQ M	68.8 SQ FT
KEY		
 Measurement Point Wardrobe 	nts SW Space for Wa U Utility Cupbo	
C Cupboard		shing Machine

Floorplans shown are for approximate measurements only. Exact layouts and sizes may vary. All measurements may vary within a tolerance of 5%. The dimensions are not intended to be used for carpet sizes, appliance sizes or items of furniture. Furniture layouts are indicative only. Kitchen layout indicative only. Please ask Sales Consultant for further information. Floorplans have been sized to fit the page, as a result this plan may not be at the same scale as plans on other pages.



- Generous entrance hall maximises space with utility cupboard, cupboard and study area
- Living /dining area spans 336 sq ft with patio door onto the private balcony
- Bedroom 1 has dressing area with two fitted wardrobes, ensuite and access to private balcony
- Family bathroom with contemporary steel bath and separate shower
- Residents' Club located nearby in basement level 1

APARTMENT 127

FLOOR: SECOND TOTAL AREA: 96.5 SQ M 1,038.8 SQ FT

- Impressive second floor residence offers generous living space with private terrace that spans the length of the apartment
- Generous open plan kitchen/living/dining area spans 373 sq ft with patio door onto terrace
- Bedroom 1 has access to the terrace, dressing area with two fitted wardrobes, and ensuite with contemporary fittings
- Family bathroom with bespoke fittings and steel bath
- Residents' Club located nearby in basement level1

THREE BEDROOM A P A R T M E N T

APARTMENT 130

FLOOR: SECOND TOTAL AREA: 105.5 SQ M 1,151.8 SQ FT







KITCHEN/LIVING/DINING	6.37M X 5.43M	20' 11" X 17' 10"
BEDROOM 1	5.42M X 2.75M	17' 9" X 9' 0"
BEDROOM 2	2.75M X 5.03M	9' 0" X 16' 6"
BEDROOM 3	2.35M X 5.03M	7' 8" X 16' 6"
TERRACE	26.6 SQ M	286.3 SQ FT

KΕ	Υ	

SW Space for Wardrobe Measurement Points W Wardrobe U Utility Cupboard С Cupboard SWM Space for Washing Machine

Floorplans shown are for approximate measurements only. Exact layouts and sizes may vary. All measurements may vary within a tolerance of 5%. The dimensions are not intended to be used for carpet sizes, appliance sizes or items of furniture. Furniture layouts are indicative only. Kitchen layout indicative only. Please ask Sales Consultant for further information. Floorplans have been sized to fit the page, as a result this plan may not be at the same scale as plans on other pages.



- Impressive three bedroom apartment with large terrace
- Living area spans 214 sq ft with patio door onto the private terrace
- Bedroom 1 has dressing area with two fitted wardrobes, ensuite and access to private terrace
- Family bathroom with contemporary steel bath and separate shower
- Residents' Club located nearby in basement level 1



KITCHEN/	DINING	4.41M	X 3.79	М	14' 6" X 12' 5"
LIVING		4.16M	X 4.78	М	13' 8" X 15' 8"
BEDROOM	1	6.34M	X 2.75	М	20'10" X 9'0"
BEDROOM	2	3.50M	X 2.75	М	11' 6" X 9' 0"
BEDROOM	3	3.50M	X 2.30	М	11' 6" X 7' 7"
TERRACE		20).4 SQ	Μ	219.5 SQ FT
KEY					
∢ ► W C	Measurement Wardrobe Cupboard	t Points	SW U SWM	Space for W Utility Cupk Space for W	

APARTMENT 131

FLOOR: SECOND TOTAL AREA:98.1 SQ M 1,055.8 SQ FT

- Impressive second floor residence offers generous living space with private terrace that spans the length of the apartment
- Entrance lobby enhances privacy and leads into hallway with utility storage and additional cupboard
- Contemporary kitchen and living/dining area with patio door onto terrace
- Bedroom 1 spans 173 sq ft with direct access to terrace, separate dressing area and ensuite
- Residents' Club located nearby in basement level 1

THREE BEDROOM A P A R T M E N T

APARTMENT 132

FLOOR: SECOND TOTAL AREA:98.1 SQ M 1,055.8 SQ FT



NICHOLSON HOUSE RESIDENTS' CLUE

KITCHEN	2.30	мхз	8.90M	7'7" X 12'10"	
LIVING/DINING	5.86	мхз	8.90M	19'3" X 12'10"	
BEDROOM 1	5.8	1M X 2	2.77M	19'1" X 9'1"	
BEDROOM 2	4.2	7M X 3	2.71M	14'0" X 8'11"	
BEDROOM 3	4.2	8M X 2	2.16M	14'0" X 7'1"	
TERRACE		15.8	sq m	170 SQ FT	
KEY					
	Measurement Points		Space for Wardrobe Utility Cupboard		
W Wardrobe C Cupboard		U SWM	, ,	pooara Washing Machine	
				U U	

Floorplans shown are for approximate measurements only. Exact layouts and sizes may vary. All measurements may vary within a tolerance of 5%. The dimensions are not intended to be used for carpet sizes, appliance sizes or items of furniture. Furniture layouts are indicative only. Kitchen layout indicative only. Please ask Sales Consultant for further information. Floorplans have been sized to fit the page, as a result this plan may not be at the same scale as plans on other pages.





Floorplans shown are for approximate measurements only. Exact layouts and sizes may vary. All measurements may vary within a tolerance of 5%. The dimensions are not intended to be used for carpet sizes, appliance sizes or items of furniture. Furniture layouts are indicative only. Kitchen layout indicative only. Please ask Sales Consultant for further information. Floorplans have been sized to fit the page, as a result this plan may not be at the same scale as plans on other pages.

- Impressive second floor residence offers generous living space with private terrace that spans the length of the apartment
- Entrance lobby enhances privacy and leads into hallway with utility storage and additional cupboard
- Contemporary kitchen and living/dining area with patio door onto terrace
- Bedroom 1 spans 173 sq ft with direct access to terrace, separate dressing area and ensuite
- Residents' Club located nearby in basement level 1



KITCH	EN	2.30	M X 3	3.90M	7'7" X 12'10"
LIVING	/DINING	5.86	MX	3.90M	19'3" X 12'10"
BEDRO	OM 1	5.8	мх	2.77M	19'1" X 9'1"
BEDRO	OM 2	4.2	7M X	2.71M	14'0" X 8'11"
BEDRO	OM 3	4.28	зм х	2.16M	14'0" X 7'1"
TERRA	CE		15.8	SQ M	170 SQ FT
KEY					
	Measurement Poi	nts	SW	•	or Wardrobe
W	Wardrobe		U	Utility C	upboard

C Cupboard

SWM Space for Washing Machine

THREE BEDROOM APARTMENT

APARTMENT 133

FLOOR: SECOND TOTAL AREA: 103.2 SQ M 1,111.0 SQ FT

- Impressive second floor residence offers generous living space with private terrace that spans the length of the apartment
- Entrance lobby enhances privacy and leads into hallway with utility storage and additional cupboard
- · Contemporary kitchen and living/dining area with patio door onto terrace
- Bedroom 1 spans 174 sq ft with direct access to terrace, separate dressing area and ensuite
- Residents' Club located nearby in basement level1





KITCHEN	2.30M X 4.30M	7' 7" X 14' 1"
LIVING/DINING	5.88M X 4.70M	19' 4" X 15' 5"
BEDROOM 1	5.86M X 2.77M	19' 3" X 9' 1"
BEDROOM 2	4.27M X 2.80M	14' 0" X 9' 2"
BEDROOM 3	4.28M X 2.16M	14' 0" X 7' 1"
TERRACE	16.5 SQ M	177.6 SQ F
KEY		
◄► Measurement Performance	oints SW Space for	Wardrobe

U Utility Cupboard W Wardrobe С Cupboard SWM Space for Washing Machine

Floorplans shown are for approximate measurements only. Exact layouts and sizes may vary. All measurements may vary within a tolerance of 5%. The dimensions are not intended to be used for carpet sizes, appliance sizes or items of furniture. Furniture layouts are indicative only. Kitchen layout indicative only. Please ask Sales Consultant for further information. Floorplans have been sized to fit the page, as a result this plan may not be at the same scale as plans on other pages.

44

THREE BEDROOM S P E C I F I C A T I O N

KITCHEN

- Flat panel cabinet doors in a matt lacquer finish
- Framed fluted glass wall cabinets above (or near) to sink
- Soft-close cabinet doors and drawers
- Handles to base and tall cabinets
- 20mm Silestone worktops
- Feature Silestone step detail to hob run, including concealed ledge for condiments, and glass splashback above. Glass splashback and/or Silestone upstand to remaining areas
- LED strip lighting to underside of wall cabinets
- Undermount sink with stylish matt black mixer tap
- Integrated waste separation recycling bins
- Siemens built-in single oven • Siemens built-in microwave oven with hot air
- Siemens 4-zone induction hob
- Elica concealed extractor above induction hob
- Bosch fully integrated dishwasher
- Built-in fridge freezer

UTILITY CUPBOARD

· Space and plumbing for washing machine or washer dryer

BATHROOM

- Bespoke cabinetry to bathroom including:
- Wall mounted mirrors with feature framing and contemporary wall lights to washbasin wall
- Drawer unit(s) with soft-closing function below washbasin(s)
- Bath panel with removable front fascia and feature groove detail • Silestone vanity top
- Roca over countertop washbasin(s)
- Luxury steel bath with glass screen, bath filler waste and overflow, and slide rail shower kit
- Stylish brushed brass brassware including:
- Single lever basin mixer(s)
- Concealed thermostatic bath/shower valves
- Robe hooks
- Paper holder
- Dual flush WC with concealed cistern, soft-close seat and cover • Heated brushed brass towel radiator
- Contemporary floor tiles
- Full height wall tiling to shower enclosure and walls above bath. Bespoke cabinetry to washbasin and WC wall. Tiled skirting and paint finish to remaining walls

EN SUITE

- Bespoke cabinetry to en suite including:
- Wall mounted mirrors with feature framing and contemporary wall lights to washbasin wall
- Drawer unit(s) with soft closing function below washbasin(s)
- Silestone vanity top
- Roca over countertop washbasin(s)
- Shower enclosure with ceiling mounted shower head and hand-held shower
- Stylish brushed brass brassware including:
- Single lever basin mixer(s)
- Concealed thermostatic bath/shower valves
- Robe hooks - Paper holder
- Dual flush WC with concealed cistern, soft-close seat and cover
- Heated brushed brass towel radiator
- Contemporary floor tiles
- Full height wall tiling to shower enclosure and walls above bath. Bespoke cabinetry to washbasin and WC wall. Tiled skirting and paint finish to remaining walls



INTERIOR FINISHES

- White painted 1 panel internal doors with feature groove detail
- Stylish satin nickel lever handles
- White painted skirting boards and architraves with stepped chamfer profile
- Wire shelving system to linen cupboard
- Amtico wood-effect vinyl flooring laid in stripwood pattern, to all areas except bedrooms, bathroom and ensuite
- Luxury carpet fitted to bedrooms
- Bespoke fitted wardrobes with full height hinged doors to bedroom 1. Internal fittings to include shelf, hanging rail and mirror to inside of hinged door. LED strip light installed to underside of shelf

HOME ENTERTAINMENT

- Television point with wiring for Sky Q (subject to future purchaser subscription) provided to living area and bedrooms
- Telephone point provided to hall cupboard and living area
- Openreach fibre optic broadband connectivity is available in every property, with convenient data points around the apartment

ELECTRICAL & LIGHTING

- LED downlights to hallway, kitchen, living/dining area, WC, bathroom and ensuite
- Pendant lights to bedrooms
- Dimmer switch to living/dining area
- Main 'on/off' light switch adjacent to front door
- 2-way light switch to bedroom 1
- Stainless steel sockets above kitchen worktops
- USB socket to kitchen, living area, bedrooms 1 and 2
- Shaver socket to bathroom and ensuite

HEATING & HOT WATER

- Electric heating and hot water system
- Mechanical ventilation system

EXTERNAL

• Allocated parking space(s)

COMMUNAL AREAS

- Lift access to all floors
- Cycle storage
- Bin storage

SECURITY & PEACE OF MIND

- 10-year Premier guarantee
- Mains fed smoke/heat detectors
- Door guard and spy hole to apartment entrance door
- Video entry system linked to main entrance doors
- 2-year Berkeley warranty with our dedicated customer service team

Berkeley

Oakhill, Sales and Marketing Suite Tonbridge Road, Hildenborough, Tonbridge TN11 9EW

Open daily 10am – 5pm

For more information please visit our website or contact our sales team: oakhill-hildenborough.co.uk oakhill@berkeleygroup.co.uk

T: 01732 608603



Maps not to scale and show approximate positions only



B



The information in this document is indicative and is intended to act as a guide only as to the finished product. Accordingly, due to Berkeley Homes policy of continuous improvement, the finished product may vary from the information provided. It may not be possible to provide the exact materials as referred to in the brochure. In such cases a suitable alternative will be provided. Berkeley Homes reserves the right to make these changes as required. These particulars should not be relied upon as statements of fact or representations and applicants must satisfy themselves by inspection or otherwise as to their correctness. This information does not constitute a contract or warranty. The dimensions given on plans are subject to minor variations and are not intended to be used for carpet sizes, appliance sizes or items of furniture. Oakhill is a marketing name and will not necessarily form part of the approved postal address. Applicants are advised to contact Berkeley Homes to ascertain the availability of any particular property. E079/05CA/0923







